
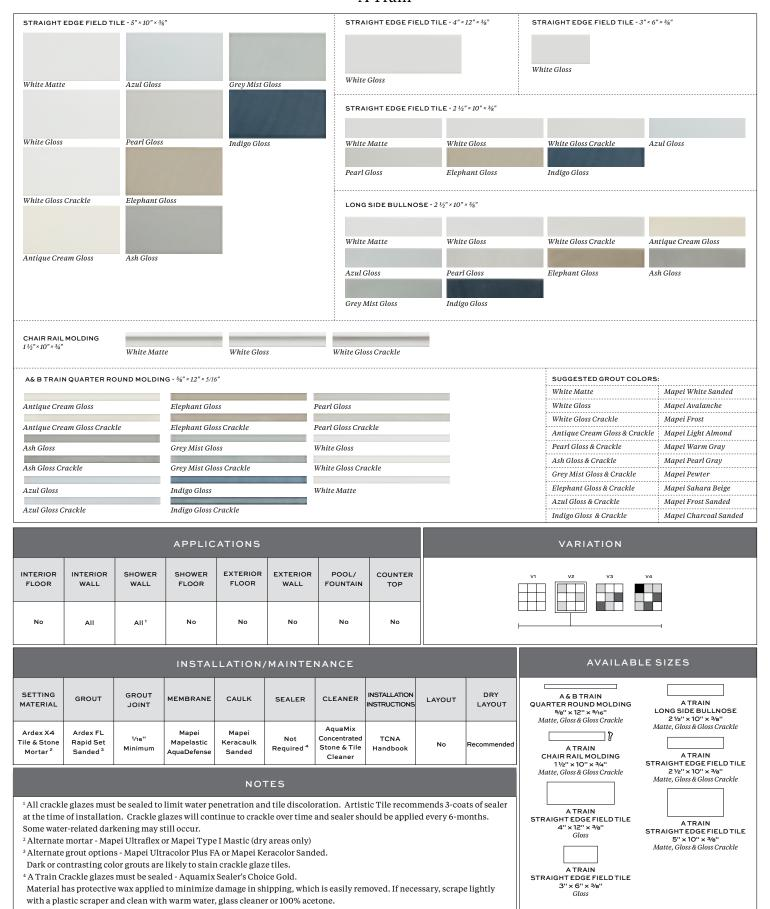

The Subway Collection combines two unique lines of ceramic subway tiles in a variety of rich colors and glazes. A Train is a traditional straight-edge ceramic tile, while B Train expands the category with a rustic-body and unfinished edges. Both lines work beautifully when used on their own, or pair perfectly with our most popular stone and glass tile collections.



A Train




B Train



APPLICATIONS								VARIATION				
INTERIOR FLOOR	INTERIOR WALL	SHOWER WALL	SHOWER FLOOR	EXTERIOR FLOOR	EXTERIOR WALL	POOL/ FOUNTAIN	COUNTER TOP		V1 V2 V3 V4			
No	AII	All ¹	No	No	No	No	No					
INSTALLATION/MAINTENANCE										AVAILABLE SIZES		
SETTING MATERIAL*	GROUT*	GROUT JOINT	MEMBRANE	CAULK	SEALER	CLEANER	INSTALLATION INSTRUCTIONS	LAYOUT	DRY LAYOUT	A & B TRAIN QUARTER ROUND MOLDING *5/6" × 12" × 5/16" Matte, Gloss & Gloss Crackle		
Mapei Ultraflex 2 White ²	Mapei Ultracolor Plus Sanded ³	½" Minimum	Mapei Mapelastic AquaDefense	Mapei Keracaulk Sanded	Not Required ⁴	AquaMix Concentrated Stone & Tile Cleaner	TCNA Handbook	No	Recommended			
NOTES										B TRAIN LONG SIDE BULLNOSE 1½" x 12" x 3½"		
at the time Some wate ² Alternate ³ Alternate Dark or co ⁴ B Train c Material I	All crackle glazes must be sealed to limit water penetration and tile discoloration. Artistic Tile recommends 3-coats of sealer at the time of installation. Crackle glazes will continue to crackle over time and sealer should be applied every 6-months. Some water-related darkening may still occur. Alternate mortar - Mapei Kerabond/Keralastic System, Mapei Type I Mastic (dry areas only) or Ardex X4. Alternate grout options - Mapei Keracolor Sanded or Ardex FI Rapid Set Sanded Dark or contrasting color grouts are likely to stain crackle glaze tiles. Brain crackle tiles must be sealed - Aquamix Sealer's Choice Gold. Material has protective wax applied to minimize damage in shipping, which is easily removed. If necessary, scrape lightly with a plastic scraper and clean with warm water, glass cleaner or 100% acetone.									Gloss & Gloss Crackle B TRAIN RUSTIC EDGE FIELD TILE 3" × 12" × 3/6" Gloss & Gloss Crackle		

A Train



5"x 10" Antique Cream Gloss & 2 $\frac{1}{2}"x$ 10" Elephant Gloss

5"x10" Grey Mist Gloss & $2\frac{1}{2}"x10"$ Azul Gloss